
GIRL AND ROBOT



in association with

VocabularyNinja



Literacy Shed and Vocabulary Ninja have teamed up! We believe that words can unlock the doors to a whole new world of understanding. Taking the time to unpick, discuss and understand the meaning of a word is guaranteed to excite and engage your learners! Combining exciting vocabulary with an enthralling topic, its main characters and most enthralling scenes. Not only focusing on typical noun topic vocabulary, but exploring all other word classes that can bring a topic to life! Words precisely selected to enhance understanding and subsequently improve children's reading and writing.

Page 3 - VOCABULARY STRIPS

Four vocabulary lists, great for writing!

Page 4 - GIRL AND ROBOT NOUNS.

A selection of precision nouns.

Page 5 - GIRL AND ROBOT VERBS.

Being, doing, having verbs! #DoIt!

Page 6 - GIRL AND ROBOT ADJECTIVES.

Describe away with these beauties!

Page 7 and 14 - SYNONYM ALLEY.

Match the up levelled vocabulary.

Page 8 - VOCABULARY LABORATORY.

Explore definitions, rehearse and explore.

Page 9 - NINJA REWARD SYSTEM.

Print it, trim it, stick it in the book!

Remember: Understanding vocabulary goes hand in hand with understanding of grammar. Words can regularly act as a whole host of different word classes, depending on how they are used within a sentence.

These resources rely on the direct teaching of word etymology and meaning. As well as modelling how to use each word correctly.

#GreatTeachingNotIncluded!

Page 10 - NINJA CERTIFICATES.

Celebrate success!

Page 11 and 12 -VOCABULARY TEACHING TECHNIQUES.

How to make this pack have impact!

Page 13 - DISPLAY SLIPS

Print, write on, display, discuss, use!

Please be sure to read pages 11 and 12, Vocab Teaching Techniques, it will give a greater understanding of how to deliver new vocabulary to pupils. Just giving sheets or lists of words alone will only have limited impact. It is vital to allow time to teach, explain, discuss and play with the new vocabulary. Then, and only then, will pupils be able to use the vocabulary with meaning and intent.



GIRL AND ROBOT



| girl | machine | workshop | robot |
|-------------|----------|----------|------------|
| intelligent | crank | girder | mystery |
| creative | pipe | metal | alive |
| intrigued | sprocket | button | broken |
| curious | bulb | lever | experiment |
| adaptable | bolt | flashing | invention |
| detail | nut | lights | creation |
| success | knob | spacious | large |
| failure | piston | rumble | sensor |
| trial | screw | mayhem | protector |
| improvement | nail | debris | gripper |
| question | fasten | mechanic | plasma |
| devoted | lock | whistle | lifeless |
| | | | 1 |



GIRL AND ROBOT VocabularyNinja

GIRL AND ROBOT NOUNS



VocabularyNinja
Grammar Focus: Discuss
proper, common, abstract
and collective nouns. Which
features are needed for
proper nouns? Can you
identify any below?

blueprint equipment implement toolbox tool experiment determination lever resilience fear machine disaster explosion saviour hero drawing despair measurement adjustment hope mechanism machinery prototype instructions power booth noise temperature desperation steam



GIRL AND ROBOT Vocabulary Ninja

GIRL AND ROBOT VERBS

Remember: Depending on how you use these words, they may not act as verbs, but as another word class'.

| invent | create | peer | illuminate | fail |
|-----------|-----------|-----------|------------|---------|
| modify | think | sigh | experiment | explode |
| ruin | demolish | startle | protect | build |
| construct | save | prevent | spray | pump |
| draw | measure | calculate | adjust | fix |
| breathe | endeavour | test | ponder | adapt |



GIRL AND ROBOT Vocabulary Ninja

*Discuss verb forms and tense.

GIRL AND ROBOT ADJECTIVES

hopeful curious diligent tireless resilient meticulous fearful alive mechanical unsure intriguing inventive robotic confused disappointed lifeless motionless desperate exhausted still blank relieved anxious apprehensive rusty astonished dim bright chaotic relieved



GIRL AND ROBOT @VocabularyNinja

SYNONYM ALLEY

3 sets and space to create your own.

Draw a line from the words on the left to its synonym on the right.

think brighten blueprint outburst
peer ponder explosion alteration
illuminate gape adjustment draft

fearful

automatic

exhausted

drained

robotic

hesitant



VOCABULARY LABORATORY

Explain meaning / Definition:

Use in a sentence (add picture too):

Modifications:

Modify to past tense, present, plural singular, add prefix or suffix etc.
How many forms can you think of?

Word Class:

Synonyms

Antonyms



GIRL AND ROBOT (Vocabulary Ninja

NINJA REWARD SYSTEM

VOCABULARY NINJA "GRAND MASTER"

We all bow in awe at your word power and wisdom! You are all powerful!



GIRL AND ROBOT



"ASSASSIN"

Stealthy and deadly, your word choices are lethal!



GIRL AND ROBOT



VOCABULARY

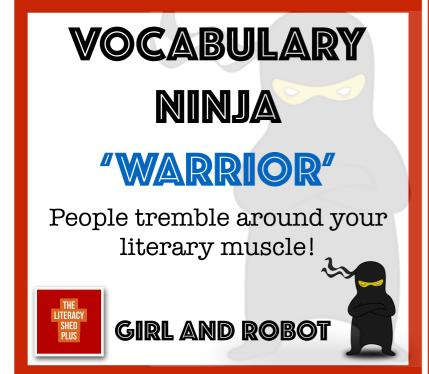
ALNIN

"SAMURAI"

You are wise, powerful and deadly, your use of words is feared by most!



GIRL AND ROBOT



VOCABULARY NINJA

"SHINOBI"

Vocabulary is now your life, you are skilled in it and you use it daily!



GIRL AND ROBOT

VOCABULARY NINJA "GRASSHOPPER" You have begun your vocabulary journey.



GIRL AND ROBOT

GIRL AND ROBOT Vocabulary Ninja

VOCABULARY NINJA

CERTIFICATE



Signed Vocabulary Ninja Date

This little ninja has shown unrivalled levels of commitment, guile and creativity in their use of vocabulary! Vocabulary used in discussion, writing, reading and everyday life. They are a true vocabulary ninja!



GIRL AND ROBOT

TEACHING TECHNIQUES

As the Ninja has alluded to earlier, these vocabulary resources need to be supported by direct teaching. Teaching where misconceptions can be addressed and the correct meaning, spelling and varied forms of each word can be discussed, modelled and shared.

HELLO - A logical place to start with the word banks might be to identify which words the children already understand. If you are confident they can use a word with accuracy and control, then great! Let's investigate the rest.

VOCABULARY STRIPS - This section could be used in a variety of ways. Topic bookmarks, writing checklists, topic report writing aids; it's really up to you. Each list of words have been carefully selected to help pupils create and enhance understanding of each Literacy Shed resource.

NOUNS - This section provides nouns (words that identify people, groups, objects, places, emotions) associated with the resource. Great for reports or any type of writing linked to the film. Dive deeper and discuss SYNONYM ALLEY - Synonym Alley has been created to more?

VERBS - This section provides verbs (being, doing and having type words) associated with the film. Believe it or not, verbs are also amazing for describing. Adjectives are great, but verbs rock! These words have been specifically selected to enhance pupils' description! Remember to discuss verb forms, past, present, perfect and link to subject verb agreements.

ADJECTIVES - These words will take your pupils' descriptive powers to a new level! You must teach them first, be selective and think carefully about what you are teaching and its context - discuss why pupils think these words might have been chosen. Pupils' subject knowledge will need to be secure to effectively use these words.

NOUNS, VERBS AND ADJECTIVES

These resources could be used in an unlimited amount of ways. One specific way you might choose to unlock a specific word is to use the Vocabulary Laboratory sheet on page 8. This activity is specifically designed to breakdown a pupil's understanding of a single word!

the type of nouns: proper, common, collective and help explore vocabulary synonyms (words that share abstract. Remember to ask WHY. Can you discover the same meaning). Simply draw a line from the word on the left to the right. The ninja has also provided a blank template on page 14 for you to create your own.

> GIRL AND ROBOT @VocabularyNinja

TEACHING TECHNIQUES

Preparation is key here, know what each word has to #LittleNinja. offer! Choose from the Ninja's extensive banks or choose your own from the resource!

NINJA REWARD SYSTEM- Everybody wants to be a Vocabulary Ninja and the Ninja demands high quality endeavour. As a result, we have created a reward system for teachers to print, trim and stick into pupils' books to reward their terrific efforts and achievements. Beginning at Grasshopper, moving onto Shinobi, Warrior, Samurai, Assassin and finally Grand Master! Reward your pupils, they are sure to love discovering what rank Vocabulary Ninja they have attained when they open their books!

Website - www.literacyshed.com - All of your literacy needs in one place! Literacy Shed!

Blog - www.literacyshedblog.com - Stay up to date with current teaching discourse, debate and ideas.

Blog - vocabularyninja.wordpress.com - All word of the day resources and a selection of other resources and vocabulary based content! All for free!


VOCABULARY LABORATORY - The Vocabulary Lab is a LITTLE NINJA VOCABULARY AWARD - Reward your word technician's dream. Like Frankenstein himself, pupils with this simple Vocabulary Ninja certificate, words have many forms, pieces and meanings. The signed by the Ninja. Remember to tweet your pupils' Vocabulary Laboratory is the perfect activity to operate success @VocabularyNinja and use our hashtags: on a word, dissect it and see exactly how it works! #LiteracyShed #VocabularyNinja #Certificate

> **DISPLAY SLIPS** - Display slips can be used in a variety of ways such as displaying vocabulary, laminating them and using them in literacy work, word banks ... the world is your oyster. All branded neatly with Literacy Shed and Vocabulary Ninja insignia, sure to engage pupils! Print, trim and use!


WEB LINKS / BLOGS / TWITTER

Twitter - @LiteracyShed - The official twitter account of everything literacy shed! Thousands of free resources!

Twitter - @VocabularyNinja - A daily vocabulary resource for KS1 and KS2 - free! Lots of links to great vocabulary pedagogy and people.








'Words unlock the doors to a world of understanding...





SYNONYM ALLEY

Draw a line from the words on the left to its synonym on the right.



